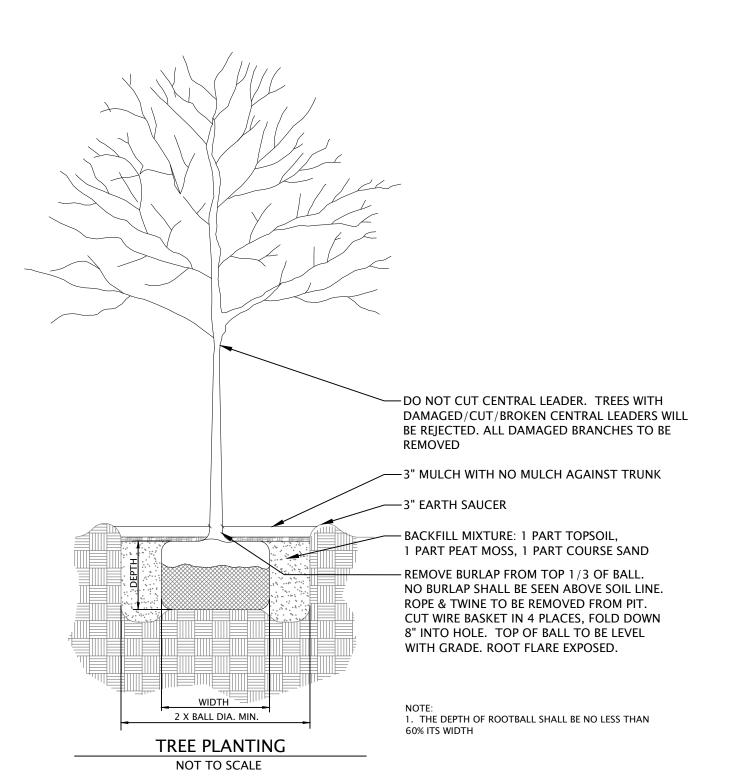
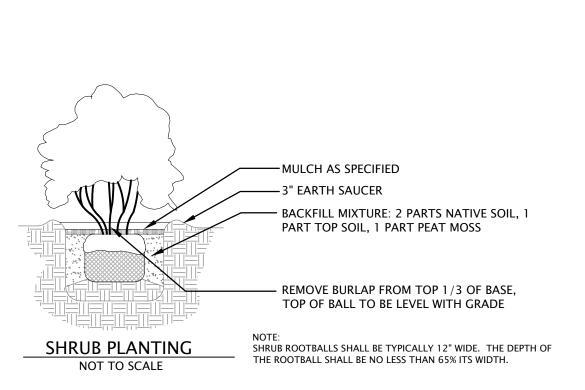
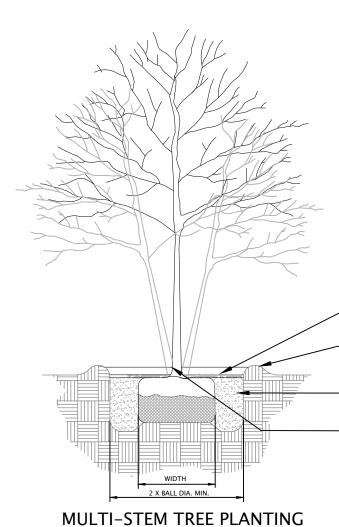


## PLANT SCHEDULE

TREES AS	QTY 9	BOTANICAL NAME ACER SACCHARUM 'COMMEMORATION'	COMMON NAME COMMEMORATION SUGAR MAPLE	CONT B & B	<u>SIZE</u> 2 1/2" CAL.
AC	12	AMELANCHIER CANADENSIS	CANADIAN SERVICEBERRY	B & B	7`-8` HT.
CR	9	CORNUS X 'RUTGAN'	STELLAR PINK® DOGWOOD	B & B	7`-8` HT.
GT	11	GLEDITSIA TRIACANTHOS INERMIS 'SHADEMASTER'	SHADEMASTER HONEY LOCUST	B & B	2 1/2" CAL.
MS	8	MALUS X 'SPRING SNOW'	SPRING SNOW CRABAPPLE	B & B	7`-8` HT.
NS	13	NYSSA SYLVATICA	BLACK GUM	B & B	2 1/2" CAL.
PR	5	PRUNUS SARGENTII	SARGENT CHERRY	B & B	2 1/2" CAL.
EVERGREEN TREES JV	<u>QTY</u> 19	BOTANICAL NAME JUNIPERUS VIRGINIANA	COMMON NAME EASTERN REDCEDAR	CONT B & B	<u>SIZE</u> 6`-8` HT.
PG	47	PICEA GLAUCA	WHITE SPRUCE	B & B	6` - 8` HT.
PP	11	PICEA PUNGENS 'GLAUCA'	BLUE COLORADO SPRUCE	B & B	6`-8` HT.
PF	40	PINUS STROBUS 'FASTIGIATA'	PYRAMIDAL WHITE PINE	B & B	6`-8` HT.
TD	8	THUJA OCCIDENTALIS 'DARK GREEN'	DARK AMERICAN ARBORVITAE	B & B	6`-8` HT.
тн	12	THUJA STANDISHII X PLICATA 'GREEN GIANT'	GREEN GIANT ARBORVITAE	B & B	7`-8` HT.
STREET TREES AR	<u>QTY</u> 14	BOTANICAL NAME ACER RUBRUM `AUTUMN FLAME`	COMMON NAME AUTUMN FLAME RED MAPLE	CONT B & B	<u>SIZE</u> 2 1/2" CAL.
QP	21	QUERCUS PHELLOS	WILLOW OAK	B & B	2 1/2" CAL.
SHRUBS BG	QTY 6	BOTANICAL NAME BUXUS X `GREEN MOUNTAIN`	COMMON NAME GREEN MOUNTAIN BOXWOOD	CONT.	<u>SIZE</u> 30"-36" HT.
HJ	30	HYDRANGEA PANICULATA 'JANE'	LITTLE LIME® PANICLE HYDRANGEA	CONT.	3 GAL.
HQ	71	HYDRANGEA QUERCIFOLIA	OAKLEAF HYDRANGEA	CONT.	30"-36" HT.
IG	83	ILEX GLABRA `CHAMZIN` TM	NORDIC HOLLY	3 GAL.	36" MIN HT.
IL	88	ITEA VIRGINICA 'LITTLE HENRY' TM	VIRGINIA SWEETSPIRE	2 GAL.	24" MIN HT.
PO	35	PRUNUS LAUROCERASUS 'OTTO LUYKEN'	OTTO LUYKEN ENGLISH LAUREL	CONT.	3 GAL.
VP	47	VIBURNUM PLICATUM 'POPCORN'	POPCORN JAPANESE SNOWBALL	CONT.	48" MIN. HT.
STORMWATER TREES CO	QTY 3	BOTANICAL NAME CELTIS OCCIDENTALIS	COMMON NAME COMMON HACKBERRY	CONT B & B	<u>SIZE</u> 2 1/2" CAL.
STORMWATER PLANTINGS CE	<u>QTY</u> 53	BOTANICAL NAME CEPHALANTHUS OCCIDENTALIS 'SMCOSS'	COMMON NAME SUGAR SHACK® BUTTONBUSH	CONT.	<u>SIZE</u> 1 GAL
CA	62	CORNUS AMOMUM	SILKY DOGWOOD	CONT.	1 GAL
IC	93	ILEX GLABRA 'CHAMZIN'	NORDIC™ INKBERRY HOLLY	CONT.	1 GAL
IV	6	ILEX VERTICILLATA 'JIM DANDY'	JIM DANDY WINTERBERRY	CONT.	1 GAL
IB	29	ILEX VERTICILLATA 'SPRIBER'	BERRY NICE® WINTERBERRY	CONT.	1 GAL
RP	48	ROSA PALUSTRIS	SWAMP ROSE	CONT.	1 GAL





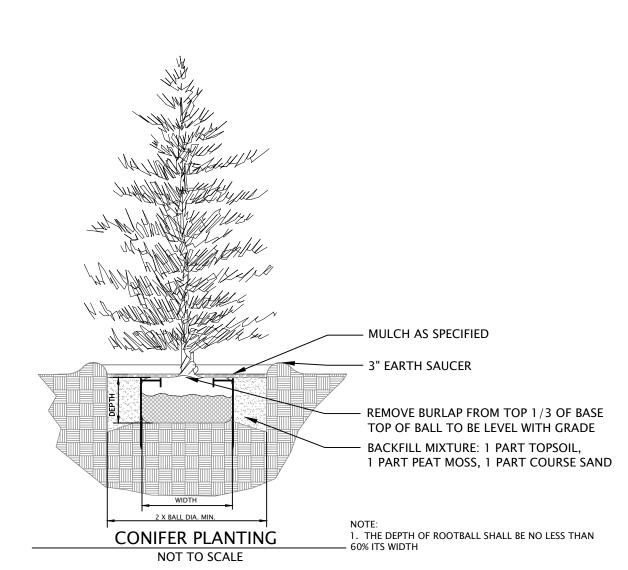


NOT TO SCALE

3" MULCH WITH NO MULCH AGAINST TRUNK 3" EARTH SAUCER

BACKFILL MIXTURE: 1 PART TOPSOIL, 1 PART PEAT MOSS, 1 PART COURSE SAND REMOVE BURLAP FROM TOP 1/3 OF BASE TOP OF BALL TO BE LEVEL WITH GRADE

1. THE DEPTH OF ROOTBALL SHALL BE NO LESS THAN 60% ITS WIDTH



## LANDSCAPE NOTES

- 1. THE LANDSCAPE PLAN AND DETAIL SHEET ARE FOR LANDSCAPING INFORMATION ONLY. PLEASE REFER TO THE SITE LAYOUT PLAN, LIGHTING PLAN, GRADING PLAN AND UTILITIES PLAN FOR ALL OTHER INFORMATION.
- 2. THE CONTRACTOR SHALL GUARANTEE THAT ALL PLANTS, TREES, AND SHRUBS SHALL BE HEALTHY AND FREE OF DISEASE FOR A PERIOD OF ONE YEAR AFTER SUBSTANTIAL COMPLETION AND ACCEPTANCE BY OWNER OR LANDSCAPE ARCHITECT. CONTRACTOR SHALL REPLACE ANY DEAD OR UNHEALTHY PLANTS AT CONTRACTOR'S EXPENSE. PLANT MATERIAL REPLACEMENTS SHALL BE GUARANTEED FOR ONE FULL YEAR FROM DATE OF REPLACEMENT. FINAL ACCEPTANCE SHALL BE MADE IF ALL PLANTS MEET THE GUARANTEE REQUIREMENTS INCLUDING MAINTENANCE. MAINTENANCE RESPONSIBILITIES INCLUDE CULTIVATING, SPRAYING, WEEDING, WATERING, TIGHTENING GUYS, PRUNING, FERTILIZING, MULCHING, AND ANY OTHER OPERATIONS NECESSARY TO MAINTAIN PLANT VIABILITY. MAINTENANCE SHALL BEGIN IMMEDIATELY AFTER PLANTING AND CONTINUE UNTIL THE END OF THE ONE YEAR GUARANTEE PERIOD.
- 3. THE CONTRACTOR SHALL SUPPLY ALL LABOR, PLANTS, AND MATERIALS IN QUANTITIES SUFFICIENT TO COMPLETE THE WORK SHOWN ON THE DRAWINGS AND LISTED IN THE PLANT SCHEDULE. IN THE EVENT OF A DISCREPANCY BETWEEN QUANTITIES SHOWN IN THE PLANT SCHEDULE AND THOSE REQUIRED BY THE DRAWINGS, THE LARGER SHALL APPLY. ALL PLANTS SHALL BE ACCLIMATED BY THE SUPPLY NURSERY TO THE LOCAL HARDINESS ZONE AND BE CERTIFIED THAT THE PLANTING MATERIAL HAS BEEN GROWN FOR A MINIMUM OF TWO YEARS AT THE SOURCE AND OBTAINED WITHIN 200 MILES OF PROJECT SITE UNLESS OTHERWISE APPROVED BY OWNER OR LANDSCAPE ARCHITECT.
- 4. THE LOCATIONS FOR PLANT MATERIAL ARE APPROXIMATE AND ARE SUBJECT TO FIELD ADJUSTMENT DUE TO SLOPE, VEGETATION, AND SITE FACTORS SUCH AS THE LOCATION OF ROCK OUTCROPS. PRIOR TO PLANTING THE CONTRACTOR SHALL ACCURATELY STAKE OUT THE LOCATIONS FOR ALL PLANTS. THE OWNER OR LANDSCAPE ARCHITECT SHALL APPROVE THE FIELD LOCATIONS OR ADJUSTMENTS OF THE PLANT MATERIAL.
- 5. ALL SHRUB MASSINGS SHALL BE MULCHED TO A DEPTH OF 3". ANNUAL AND PERENNIAL BEDS SHALL BE MULCHED TO A DEPTH OF 2". SHREDDED HARDWOOD BARK MULCH SHALL BE SPREAD OVER GEOTEXTILE FABRIC EQUAL TO MARAFI MODEL 140 NL FOR SHRUB MASSING AREAS, ANNUAL AND PERENNIAL FLOWER BEDS. INSTALL PER MANUFACTURER'S RECOMMENDATIONS. GROUND COVER AREAS SHALL NOT HAVE FABRIC.
- 6. NO PLANT SHALL BE PLACED IN THE GROUND BEFORE ROUGH GRADING HAS BEEN COMPLETED AND APPROVED BY LANDSCAPE CONTRACTOR. STAKING THE LOCATION OF ALL TREES AND SHRUBS SHALL BE COMPLETED PRIOR TO PLANTING FOR APPROVAL BY THE OWNER OR LANDSCAPE ARCHITECT. STAKING OF THE INSTALLED TREE MUST BE COMPLETED THE SAME DAY AS IT IS INSTALLED. ALL TREES SHALL BE STAKED OR GUYED PER DETAIL. SEE LANDSCAPE DETAIL SHEET FOR PLANTING DETAILS.
- 7. COORDINATE PLANT MATERIAL LOCATIONS WITH SITE UTILITIES. SEE SITE LAYOUT, GRADING AND UTILITY FOR STORM, SANITARY AND WATER LINES. SEE LIGHTING PLAN FOR ELECTRICAL AND LIGHTING LAYOUT AND DETAILS. UTILITY LOCATIONS ARE APPROXIMATE. EXERCISE CARE WHEN DIGGING IN AREAS OF POTENTIAL CONFLICT WITH UNDERGROUND OR OVERHEAD UTILTIES. THE CONTRACTOR IS RESPONSIBLE FOR ANY DAMAGE DUE TO CONTRACTOR'S NEGLIGENCE AND SHALL REPLACE OR REPAIR ANY DAMAGE AT CONTRACTOR'S EXPENSE.
- 8. LANDSCAPE PLANTING PITS MUST BE FREE DRAINING. PAVEMENT, COMPACTED SUBGRADE, AND BLASTED ROCK SHALL BE REMOVED FROM WITHIN ISLANDS TO BE LANDSCAPED TO A DEPTH OF 2' OR TO A GREATER DEPTH IF REQUIRED BY PLANTING DETAILS OR SPECIFICATIONS. REPLACE SOIL WITHIN ISLANDS WITH MODERATELY COMPACTED LOAM OR SANDY LOAM FREE FROM STONES AND RUBBISH 1" OR GREATER IN DIAMETER AND ANY OTHER MATERIAL HARMFUL TO PLANT GROWTH AND DEVELOPMENT. PLANTING INSTALLATION WITHIN ISLANDS SHALL BE AS DETAILED AND CONTAIN PLANTING MIX AS SPECIFIED.
- 9. PLANTING SOIL MIXTURE: 2 PARTS PEAT MOSS

3" FINISHED BARK MULCH-

FINISHED GRADE-

TOPSOIL ---

- 5 PARTS TOPSOIL MYCORHIZA INOCULANT - "TRANSPLANT 1-STEP" AS MANUFACTURED BY ROOTS, INC. OR APPROVED EQUAL. USE PER MANUFACTURER'S RECOMMENDATIONS FOR TREES AND SHRUBS. FERTILIZER/LIME APPLY AS RECOMMENDED BY SOIL ANALYSIS
- 10. TREES, AND SHRUBS: TREES AND SHRUBS SHALL BE NURSERY GROWN UNLESS OTHERWISE NOTED AND HARDY UNDER CLIMATIC CONDITIONS SIMILAR TO THOSE IN THE LOCATION OF THE PROJECT. THEY SHALL BE TYPICAL OF THEIR SPECIES OR VARIETY, WITH NORMAL HABIT OF GROWTH. THEY SHALL BE SOUND, HEALTHY, VIGOROUS, WELL-BRANCHED AND DENSELY FOLIATED WHEN IN LEAF. THEY SHALL BE FREE OF DISEASE, INSECT PESTS, EGGS OR LARVAE. THEY SHALL HAVE HEALTHY AND WELL-DEVELOPED ROOT SYSTEMS. ALL TREES SHALL HAVE STRAIGHT SINGLE TRUNKS WITH THEIR MAIN LEADER INTACT UNLESS OTHERWISE STATED. THE OWNER OR LANDSCAPE ARCHITECT SHALL ONLY PERMIT SUBSTITUTIONS UPON WRITTEN APPROVAL. THEIR SIZES SHALL CONFORM TO THE MEASUREMENT SPECIFIED ON THE DRAWINGS. PLANTS LARGER THAN SPECIFIED ON THE DRAWINGS MAY BE USED IF APPROVED. THE USE OF SUCH PLANTS SHALL NOT INCREASE THE CONTRACT PRICE. ALL OVERSTORY TREES PLANTED ALONG PARKING AREAS, SIDEWALKS AND PEDESTRIAN ACCESSES SHALL HAVE SINGLE STRAIGHT TRUNKS AND SHALL NOT BRANCH BELOW 7' FEET HIGH.
- 11. ANNUALS, PERENNIALS, AND GROUNDCOVERS: ALL PLANT MATERIALS ARE SUBJECT TO INSPECTION AND ACCEPTANCE BY THE OWNER OR LANDSCAPE ARCHITECT AT THE NURSERY SOURCE OR PLACE OF GROWTH. THE CONTRACTOR SHALL COORDINATE WITH THE LANDSCAPE ARCHITECT ON A SCHEDULE FOR SOURCE VISITS AND ACCOMPANY THE OWNER OR LANDSCAPE ARCHITECT FOR ALL SOURCE INSPECTIONS. CERTIFICATES OF COMPLIANCE IS REQUIRED FOR ALL PLANT MATERIALS.
- 12. ALL SLOPES GREATER THAN 3:1 RECEIVING A GRASS SEEDING MIXTURE SHALL BE COVERED WITH AN EROSION CONTROL BLANKET.
- 13. TOPSOIL SHALL BE INSTALLED AT A MINIMUM DEPTH OF 4". CONTRACTOR SHALL SUBMIT TOPSOIL TO A CERTIFIED TESTING LABORATORY TO DETERMINE pH, FERTILITY, ORGANIC CONTENT AND MECHANICAL COMPOSITION. THE CONTRACTOR SHALL SUBMIT THE TEST RESULTS FROM REGIONAL EXTENSION OFFICE OF USDA TO THE OWNER OR LANDSCAPE ARCHITECT FOR REVIEW AND APPROVAL. CONTRACTOR SHALL INCORPORATE AMENDMENTS FOR GOOD PLANT GROWTH AND PROPER SOIL ACIDITY RECOMMENDED FROM THE TOPSOIL TEST.
- 14. UNLESS OTHERWISE NOTED IN DRAWING SET, NEW TREELINES SHALL EQUAL CLEARING AND GRUBBING LIMIT FOR CONSTRUCTION.

12" TOP SOIL MIX-

ANNUAL /PERENNIAL/GRASSES/GROUNDCOVER BEDS

COMPACTED SUBGRADE —



PRODUCT INFORMATION:

Quantity: 4

Chair Manufacturer: Polywood Chair Type: Nautical Curveback Adirondack Color: Mahogany

Contact Information: Website: www.polywood.com

Telephone: 1-855-935-5550

(or approved equal) **ADIRONDACK CHAIR** 

NOT TO SCALE

### SEED MIXES

BASIN SIDE SLOPE SEED MIX ERNST SEED MIX - ERNMX-156 (OR APPROVED EQUAL)

73.2% Festuca ovina, Variety Not Stated (Sheep Fescue, Variety Not Stated)

17.0% Lolium multiflorum (Annual Ryegrass)

3.0% Chrysanthemum maximum (Shasta Daisy)

2.0% Coreopsis lanceolata (Lanceleaf Coreopsis)

2.0% Rudbeckia hirta, Coastal Plain NC Ecotype (Blackeyed Susan, Coastal Plain NC Ecotype)

0.5% Achillea millefolium (Common Yarrow) 0.5% Asclepias tuberosa (Butterfly Milkweed)

0.3% Chamaecrista fasciculata, PA Ecotype (Partridge Pea, PA Ecotype) 0.3% Eupatorium coelestinum, VA Ecotype (Mistflower, VA Ecotype)

0.3% Rudbeckia fulgida var. fulgida, Northern VA Ecotype (Orange Coneflower, Northern VA

0.2% Penstemon hirsutus (Hairy Beardtongue)

0.2% Pycnanthemum tenuifolium (Narrowleaf Mountainmint)

0.1% Aster oblongifolius, PA Ecotype (Aromatic Aster, PA Ecotype) 0.1% Aster prenanthoides, PA Ecotype (Zigzag Aster, PA Ecotype)

0.1% Baptisia tinctoria, PA Ecotype (Yellow False Indigo (Horseflyweed), PA Ecotype) 0.1% Tradescantia virginiana, Southeastern PA/Northern VA blend (Virginia Spiderwort,

Southeastern PA/Northern VA blend)

15.0% Poa palustris (Fowl Bluegrass)

SEEDING RATE: 20-40 LB PER ACRE OR 1 POUND PER 1,000 SQ.FT.



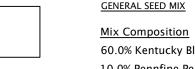
BASIN FLOOR SEED MIX - LOW MAINTENANCE ERNST SEED MIX - ERNMX-126 (OR APPROVED EQUAL)

Mix Composition 20.0% Puccinellia distans, 'Fults' (Alkaligrass, 'Fults')

19.0% Panicum clandestinum, 'Tioga' (Deertongue, 'Tioga') 18.0% Agrostis stolonifera (Creeping Bentgrass) 18.0% Elymus virginicus, PA Ecotype (Virginia Wildrye, PA Ecotype)

5.0% Carex vulpinoidea, PA Ecotype (Fox Sedge, PA Ecotype) 3.0% Juncus effusus (Soft Rush) 2.0% Carex scoparia, PA Ecotype (Blunt Broom Sedge, PA Ecotype)

HEIGHT: 0.3-5.0 FT SEEDING RATE: 20-40 LB PER ACRE OR 1 POUND PER 1,000 SQ.FT.



60.0% Kentucky Bluegrass 10.0% Pennfine Perennial Ryegrass 30.0% Pennlawn Fescue

SEEDING RATE: 4 LB PER 1,000 SQ.FT.



PRODUCT INFORMATION:

Bench Manufacturer: Polywood Bench Type: Vineyard 60" Color: Mahogany

Quantity: 2

Contact Information: Website: www.polywood.com

Telephone: 1-855-935-5550 (or approved equal)

**BENCH** 

NOT TO SCALE



MAILBOX CLUSTER UNIT

NOT TO SCALE



PRODUCT INFORMATION:

Pavilion Style: White Traditional Vinyl Pavilion with 8"x8" Posts Roof: Standing Seam Metal; Color Black

Quantity: 1

Website: www.gazebo.com Telephone: 1-877-429-3262

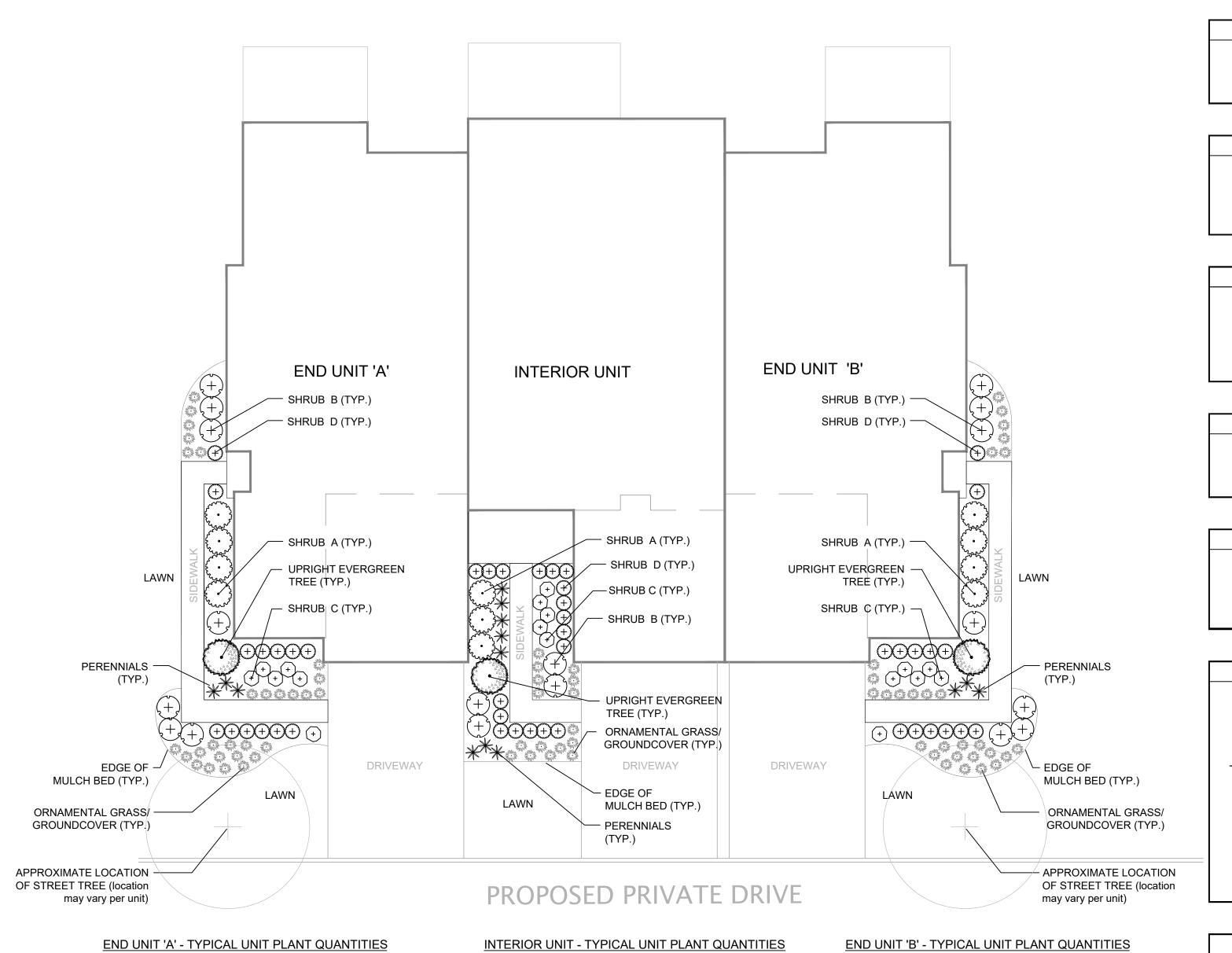
(or approved equal)

NOTE: SHOP DRAWINGS ARE TO BE PROVIDED BY THE MANUFACTURER

MAILBOX KIOSK STRUCTURE

NOT TO SCALE

11/23/22 AS NOTED ESE 7655 7655-P-LAN SHEET 2 OF 3



#### (8) PERENNIALS (28) LOW ORNAMENTAL GRASSES OR GROUNDCOVER (16) LOW ORNAMENTAL GRASSES OR GROUNDCOVER

(1) UPRIGHT EVERGREEN

(3) SHRUB A - MEDIUM EVERGREEN SHRUB

(1) SHRUB B - MEDIUM DECIDUOUS SHRUB

(4) SHRUB C - SMALL DECIDUOUS

(18) SHRUB D - EVERGREEN SHRUB

(1) UPRIGHT EVERGREEN

(3) PERENNIALS

(4) SHRUB A - MEDIUM EVERGREEN SHRUB

(7) SHRUB B - MEDIUM DECIDUOUS SHRUB

(28) LOW ORNAMENTAL GRASSES OR GROUNDCOVER

(6) SHRUB C - SMALL DECIDUOUS

(13) SHRUB D - EVERGREEN SHRUB

3-UNIT TYPICAL FOUNDATION PLANTING SCALE: 1" = 10'

(1) UPRIGHT EVERGREEN

(3) PERENNIALS

(4) SHRUB A - MEDIUM EVERGREEN SHRUB

(7) SHRUB B - MEDIUM DECIDUOUS SHRUB

(6) SHRUB C - SMALL DECIDUOUS

(13) SHRUB D - EVERGREEN SHRUB

## **GATTO LANE - TYPICAL UNIT LANDSCAPE - PLANT LIST**

<u>Symbol</u>	Upright Evergreen Tree - 4'-5' Ht.	
	Ilex 'Dragon Lady'	Dragon Lady Holly
	Picea abies 'Cupressina'	Columnar Norway Spruce
	Picea pungens 'Glauca Fastigiata'	Columnar Blue Spruce
A A A A A A A A A A A A A A A A A A A	Thuja occidentalis 'Smaragd'	Emerald Green Arborvitae

<u>Symbol</u>	Shrub A - Medium Evergreen - 3 Gal.	
	Ilex x meservae 'Blue Princess' *plant with 1 male for berries	Blue Princess' Holly (Female)
3 growy	llex x meservae 'Blue Prince' *1 needed as pollinator	Blue Prince' Holly (Male)
{ • }	Prunus laurocerasus 'Otto Luyken'	Otto Luyken Cherry Laurel
Conner of the second	Rhododendron x 'PJM'	PJM Rhododendron
	Taxus x media 'Hatfield'	Hatfied Upright Yew

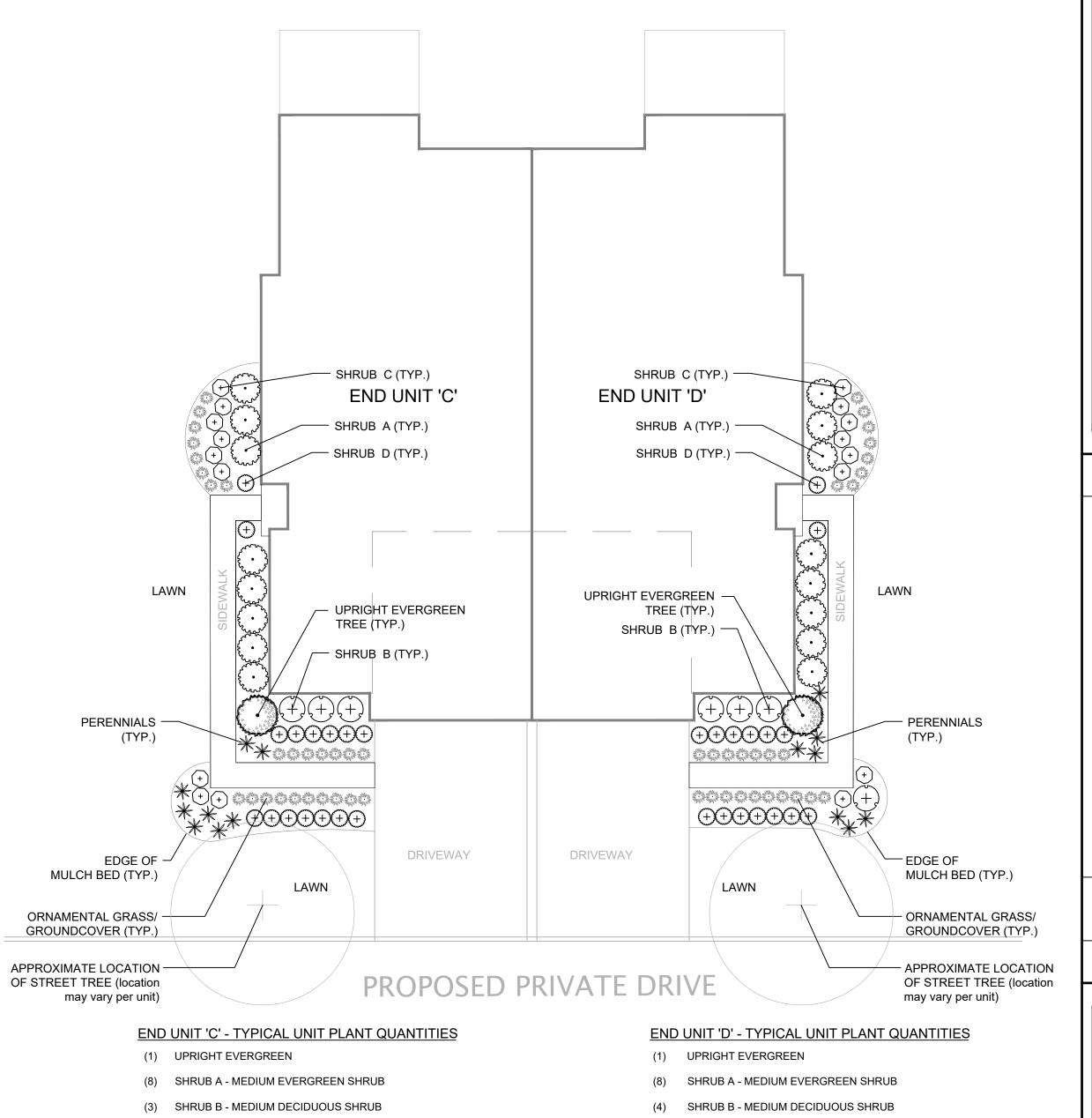
<u>Symbol</u>	Shrub B - Medium Deciduous - 3 Gal.	
	Hydrangea arborescens 'Invincibelle Ruby'	Invincibelle Ruby Hydrangea
	Hydrange paniculata 'Little Lime'	Little Lime Hydrangea
	Itea virginica 'Little Henry'	Little Henry Sweetspire
$\sqrt{2}$	Rosa rugosa 'Radtko' or 'Sunny Knockout'	Pink or Yellow Flowering Knock Out Rose
	Physocarpus opulifolius 'Summer Wine' or 'Coppertina'	Ninebark cultivar
	Weigela 'Wine and Roses'	Wine and Roses Weigela

<u>Symbol</u>	Shrub C - Small Deciduous 30" Min. Ht.	
	Spiraea 'Goldmound' or 'Little Princess'	Dwarf Spirea
+	Fothergilla gardenii	Dwarf Fothergilla
	Hydrangea 'Tiny Tuff Stuff'	Tiny Tuff Stuff Hydrangea
	Weigela 'Spilled Wine'	Spilled Wine Weigela

<u>Symbol</u>	Shrub D - Small Evergreen 30" Min. Ht.	
	Azalea 'Encore Autumn Cheer'	Autumn Cheer Encore Azalea
	Buxus microphylla var. japonica 'Green Beauty'	Green Beauty Boxwood
	Buxus 'Green Mountain' (Pyramidal Form)	Green Mountain Boxwood
	Ilex crentata 'Soft Touch'	Soft Touch Japanese Holly
	Thuja occidentalis 'Hetz Midget'	Hetz Midget Arborvitae

	<u>Symbol</u>	Perennials - 2 Gal.	
		Sun/ Part Shade	
		Alchemillla molllis	Lady's Mantle
		Coreopsis verticillata 'Moonbeam'	Moonbeam Threadleaf Coreopsis
		Hemerocalis 'Stella de Oro' or Purple de Oro'	Dwarf Reblooming Daylily
		Leucanthemum superbum 'Snow Cap'	Snow Cap Shasta Daisy
	* * *	Nepeta racemosa 'Little Trudy' or 'Walker's Low'	Walker's Low or Little Trudy Catmint
		Rudbeckia fulgida var. sullivanti 'Little Goldstar'	Little Goldstar Black-eyed Susan
		Sedum 'Black Beauty'	Black Beauty Sedum
		Part Shade/ Full Shade	
		Astilbe arendsii 'Federsee' or 'Amethyst'	Federesee or Amethyst Astilbe
		Bergenia cordifolia	Heartleaf Bergenia
		Geranium macrorrhizum 'Bevans Variety'	Bevan's Variety' Cranesbill
		Heuchera x 'Plum Pudding'	Plum Pudding Coral Bells
		Hosta varieties	Hosta

<u>Symbol</u>	Ornamental Grasses - 1 Gal./ Groundcover - 1 Gal.		
	Sun/ Part Shade		
	Pennisetum alopecuriodes 'Hameln' or 'Piglet'	Dwarf Fountain Grass	
	Dianthus gratianopolitanus 'Bath's Pink'	Baths Pink Dianthus	
	Festuca glauca 'Elijah Blue' or 'Beyond Blue'	Blue Fescue	
	Liriope muscari 'Big Blue or 'Variegata'	Lilyturf	
	Phlox subulata	Creeping Phlox	
SAME SAME SAME	Sedum x 'Vera Jameson'	Vera Jameson Sedum	
SAN S	Part Shade/ Full Shade		
	Hakonechloa macra 'Aureola'	Golden Hakone Grass	
	Liriope muscari 'Big Blue or 'Variegata'	Lilyturf	
	Phlox stolonifera 'Sherwood Purple'	'Sherwood Purple ' Creeping Phlox	
	Tiarella ' Sugar and Spice'	Sugar and Spice Tiarella	



# 2-UNIT TYPICAL FOUNDATION PLANTING

SCALE: 1" = 10'





SHRUB A - MEDIUM **EVERGREEN SHRUB** 

(9) SHRUB C - SMALL DECIDUOUS

(15) SHRUB D - EVERGREEN SHRUB

(25) LOW ORNAMENTAL GRASSES OR GROUNDCOVER

(8) PERENNIALS

SHRUB B - MEDIUM **DECIDUOUS SHRUB** SHRUB C – SMALL DECIDUOUS

SHRUB D – SMALL EVERGREEN SHRUB

PERENNIALS

ORNAMENTAL GRASSES/ GROUNDCOVERS

## TYPICAL UNIT PLANTING NOTES:

(6) PERENNIALS

(8) SHRUB C - SMALL DECIDUOUS

(15) SHRUB D - EVERGREEN SHRUB

(25) LOW ORNAMENTAL GRASSES OR GROUNDCOVER

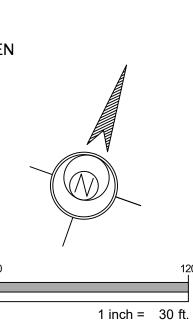
1. LAYOUT OF PLANTING BED IS CONCEPTUAL AND MAY VARY DUE TO EXISTING SITE CONDITIONS AND MODEL ELEVATION. SPECIES CHOSEN SHALL CORRELATE WITH EXISTING SITE CONDITIONS OF EACH HOME (IE: SUN/SHADE) TO ENSURE SURVIVABILITY OF PLANT.

2. SHRUBS SHALL BE PLANTED IN GROUPS OF THE SAME SPECIES (3-5 PLANTS) TO MAINTAIN BALANCE THROUGHOUT THE GARDEN.

3. FOUNDATION PLANTS ARE IN ADDITION TO AND ARE TO BE COORDINATED WITH PROPOSED STREET TREES, OPEN SPACE PLANTINGS AND EXISTING VEGETATION TO REMAIN.

4. QUALITY OF PLANT SHALL BE IN ACCORDANCE WITH THE AMERICAN STANDARDS FOR NURSERY STOCK.

5. SUBSTITUTIONS PERMITTED WITH WRITTEN APPROVAL BY ESE LANDSCAPE ARCHITECT AND TOWN REPRESENTATIVE PRIOR TO PLANTING.



11/23/22 7655

DE